



Features & Benefits

- Nominal capacity range: 190–1560Ah
 (C₁₀ / 1.80Vpc / 20°C)
- Outstanding cyclic performance
- Exceptional fast charge acceptance ability
- Controlled PSOC operation for low TCO
- · High energy density
- Resilient to harsh environments
- Up to 18 month shelf life

Battery Range Summary

In many regions of the world where grid-connected power is not available, telecom networks have historically been dependent upon diesel generators, a source of energy known for huge fuel and maintenance costs, high levels of CO₂ emissions as well as poor efficiency and reliability. In recent years however, the challenge of powering networks has been successfully overcome by the use of hybrid systems. The combined use of diesel gensets and batteries is progressively enabling the industry to reduce its dependence on generators alone and lower the total cost of ownership of networks. More complex systems, incorporating renewable energy technologies such as solar and wind power, are also being implemented to provide a complimentary energy solution.

To assist operators reduce OPEX costs further, EnerSys® has developed the next generation of its industry-leading Thin Plate Pure Lead (TPPL) products. The SuperSafe® SBS XC+ range combines advanced carbon chemistry with EnerSys' proven TPPL technology, a technology already successfully and largely deployed in off-grid hybrid applications. Unlike conventional VRLA AGM technology telecom batteries, SuperSafe SBS XC+ is an innovative solution specifically engineered to cope with the operating challenges (high cyclic use, high ambient temperatures, etc.) of hybrid telecom sites. SuperSafe SBS XC+ delivers outstanding energy throughput and cyclic performance for longer battery life and its ability to operate in controlled partial state of charge (PSOC) reduces genset runtime for additional OPEX savings, namely significantly lower fuel consumption and generator maintenance costs. SuperSafe SBS XC+ also contributes to generator replacement avoidance as well as the reduction of CO₂ emissions and noise pollution.

Once again, EnerSys demonstrates its commitment to the telecom industry by providing high performance, reliable application-specific battery solutions to achieve the lowest Total Cost of Ownership.



Construction

- Positive plates pure lead grids manufactured using a unique process
- Negative plates provide perfect balance with the positive plates to ensure optimum recombination efficiency. With advanced carbon for improved energy throughput in cyclic applications
- Separators superior quality microporous glass mat separators with high absorption and stability
- Containers and lids UL94 V-0 rated flame retardant ABS material, highly resistant to shock and vibration
- Electrolyte high grade dilute sulphuric acid absorbed into separator material
- Terminal design proven, high integrity leak resistant terminal seal design
- Self-regulating pressure relief valves prevent ingress of atmospheric oxygen
- Flame arrestors built into each bloc/cell for increased operational safety

Installation & Operation

- Designed for operation in controlled hybrid applications
- SuperSafe® SBS® XC+ batteries are designed for use in cabinets or on stands, close to the point of use.
- A separate battery room is not required
- Up to 18 month shelf life at 20°C
- SBS XC+ 12V blocs can be mounted in any orientation except inverted. In cyclic/hybrid applications, EnerSys® recommend to install SBS XC+ 2V cells in horizontal orientation (in accordance with our instruction manual)
- Remote venting available as an option
- Wide operating temperature range: -40°C to +50°C
- Low maintenance: no water addition required

Standards

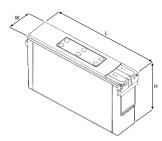
- Designed to be compliant with international standard IEC 61427–1
- UL recognised component
- Batteries must be installed in accordance with the IEC 62485–2 standard and national regulations
- Classified as non-spillable battery and approved as non-hazardous cargo for land, sea and air transportation in accordance with the requirements of ADR / RID, IMDG and IATA respectively
- The management systems governing the manufacture of SuperSafe SBS XC+ products are ISO 9001, ISO 14001 and OHSAS 18001 certified

General Specifications

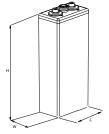
		Nominal Capacity (Ah)		Nominal Dimensions (mm)						
Battery Type	Nominal Voltage (V)	C ₁₀ to 1.80Vpc @ 20°C	C _s to 1.75Vpc @ 25°C	Lenght	Width	Height over insulation	Typical Weight (Kg)	Short Circuit Current (A) ⁽¹⁾	Internal Resistance (mΩ) ⁽¹⁾	Terminals
SBS XC+ 190F-FT (2)(3)	12	190	190	561	125	316	60.0	4000	3.10	2 x M6 M
SBS XC+ 580	2	580	580	124	206	520	33.0	7470	0.28	2 x M10 F
SBS XC+ 680	2	680	680	145	206	520	38.5	8800	0.24	2 x M10 F
SBS XC+ 780	2	780	780	166	206	520	44.0	9000	0.23	2 x M10 F
SBS XC+ 900	2	900	900	145	206	695	50.0	8110	0.26	2 x M10 F
SBS XC+ 1200	2	1260	1260	210	191	695	78.0	11300	0.19	4 x M10 F
SBS XC+1500	2	1560	1560	210	233	695	93.5	14100	0.15	4 x M10 F

Notes: (1) Figures obtained via IEC method.

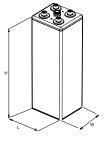
Outline Drawings



SBS XC+190F-FT



SBS XC+580, 680, 780 and 900



SBS XC+1200 and 1500

Publication No: APAC-EN-RS-SS-SBS-XC+-002 - 0719



EnerSys World Headquarters 2366 Bernville Road, Reading, PA 19605, USA Tel: +1-610-208-1991 / EnerSys EMEA EH Europe GmbH, Baarerstrasse 18, 6300 Zug Switzerland EnerSys Asia 152 Beach Road, Gateway East Building #11-08, Singapore 189721 Tel: +65 6416 4800 Contact:

⁽²⁾ With rope handles.

⁽³⁾ Manifold available as an option (increases height of SBS XC+ 190F-FT by 12mm).